

Classwize Login:



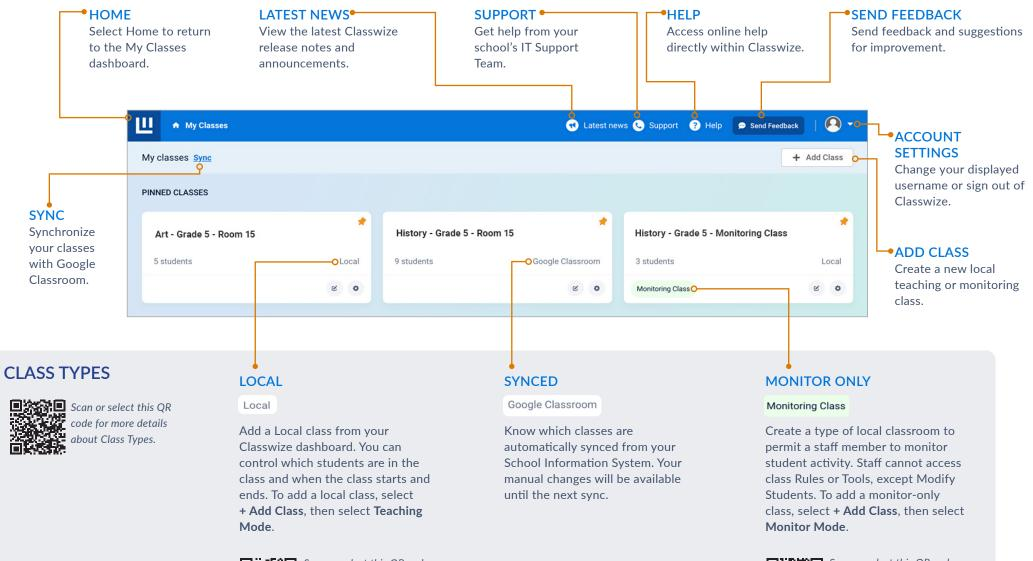
Australia & New Zealand: https://classroom.au-1.familyzone.io/login



United States: https://classroom https://classroom.us-1.familyzone.io/login



MY CLASSES DASHBOARD





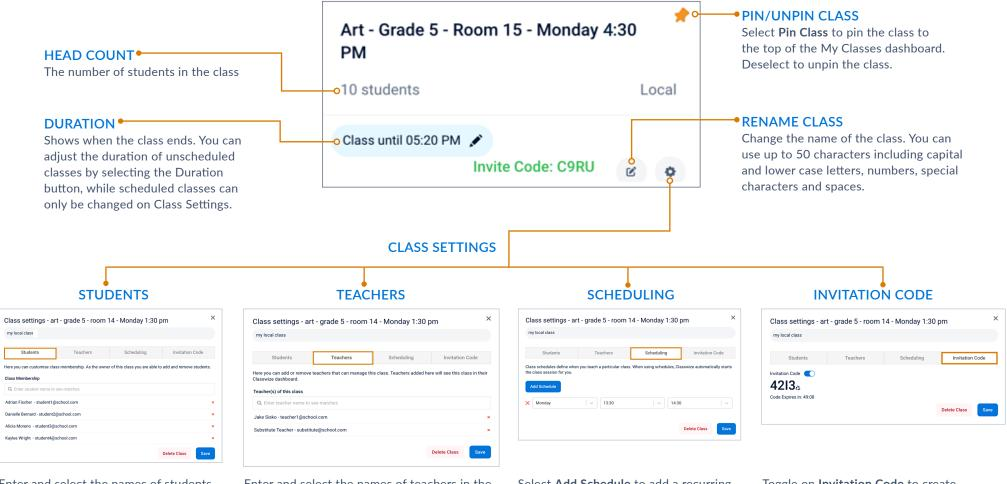
Scan or select this QR code for more information on how to add local classes.



Scan or select this QR code for more information on how to add monitor-only classes.



CLASS SETTINGS



Enter and select the names of students in the **Class Membership** field to add them to the class. Enter and select the names of teachers in the **Teacher(s) of the class** field to add them to the class.

Select **Add Schedule** to add a recurring schedule. Classwize will automatically start and end scheduled classes for you.

Toggle on **Invitation Code** to create Invitation Codes that students can use to join the class.



凝眼

Scan or select this QR code for more information on how to add local classes and manage class settings.

A My Classes / art - grade	ade 5 - room 15		🕄 Late	est news 🕓 Support ? Help	🗩 Send Feedback 📔 🙆
Classroom					
Screen view List view • 0	Class until 02:40 PM 💉			Reports 🔻 Class Tools 🔻	🕑 0 Rules 📮 Chat
Adrian Fischer	Bukar Harouna	Danielle Bernard	Evan Lewis	Kaylee Wright	Prisha Singh
₽ 1					
Online data security ×	Special topics in art hi ×	Online data security ×	Dashboard Khan Ac X	Dashboard Khan Ac X	Dashboard Khan Ac X
Lea Meadow	Jackson Brown	Jane Smith	Robert Wilson	David Card	
11 🗆 ky 🖬					
Online data security \times	Online data security ×	Dashboard Khan Ac ×	Dashboard Khan Ac ×	Dashboard Khan Ac ×	
Note Other Control Data Balance Balance Data Balance Balance	Note Balance Balance Balance Balance Note Note Note Note Note Note Note Note			Image: state	

The thumbnails on students' tiles may appear different depending on the type of Linewize Connect installed on a student's computer.



CLASSROOM

CLASS NAME CLASS NAME CLASS NAME CLASS NAME CLASS NAME CLASS from The name of the class from The green dot indi class is in session, System or the name you gave to a Local class. CLASS NAME CLASS NA		indicates the sion, while the	•CLASS TOOLB/ Access reports, c management too rules, and chat m	lassroom Re ls, filtering sh essaging. st	OOM LAYOUT esize student tiles to now more or fewer udent tiles on the creen.
₩ Classes / art - gr	rade 5 - room 15		🔁 Late	st news 📞 Support 🛛 🭞 Help	🗩 Send Feedback
Classroom Screen view List view	Class until 02:40 PM 💉 O		o	Reports 🔻 Class Tools 🔻	C 0 Rules Chat
Adrian Fischer	Bukar Harouna 📮 📢 🗖 🛯	Danielle Bernard 루 13	Evan Lewis	Kaylee Wright	Prisha Singh © রে 🗆 II
Online data security × V <td< td=""><td>Special topics in art hi X</td><td>Continue data security X</td><td>Dashboard Khan Ac X</td><td>Dashboard Khan Ac X</td><td>Dashboard Khan Ac x</td></td<>	Special topics in art hi X	Continue data security X	Dashboard Khan Ac X	Dashboard Khan Ac X	Dashboard Khan Ac x

VIEW FORMAT

Displays the sites and apps that are open on a student's device. Toggle between a thumbnail image of the students' devices (Screen View) and the names of tabs or windows (List View).



0:0

9

SCREEN VIEW

i Ś

In **Connect for Chrome**, see the browser updated when the user changes tabs or every 10 seconds.

In **Connect for Windows** and **macOS**, see the entire desktop updated every 10 seconds. Select the thumbnail to open the activity in Live View.

Kaylee Wright Image: Construction of the state of the sta

LIST VIEW

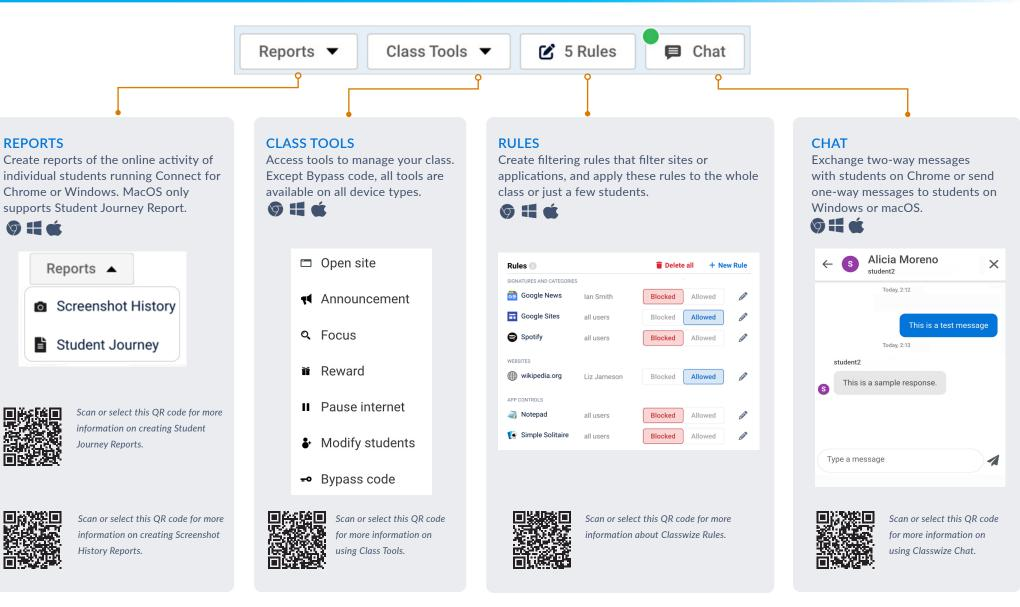
In **Connect for Chrome**, select to see a list of the open tabs. Click the **X** to close a tab.

In **Connect for Windows** or **macOS**, select the title to open the activity in Live View.

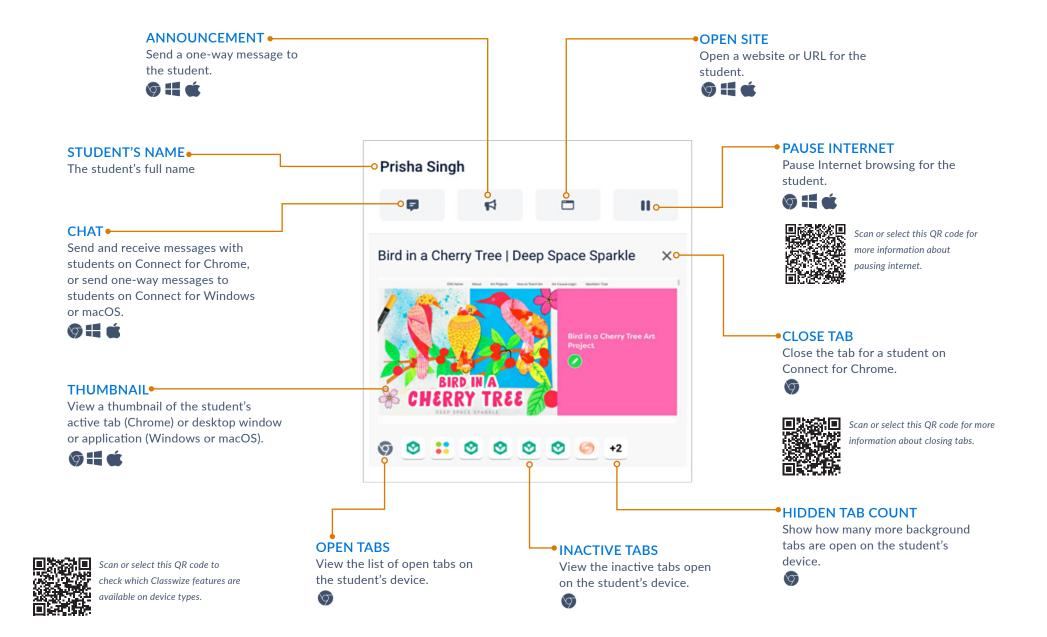




CLASS TOOLBAR

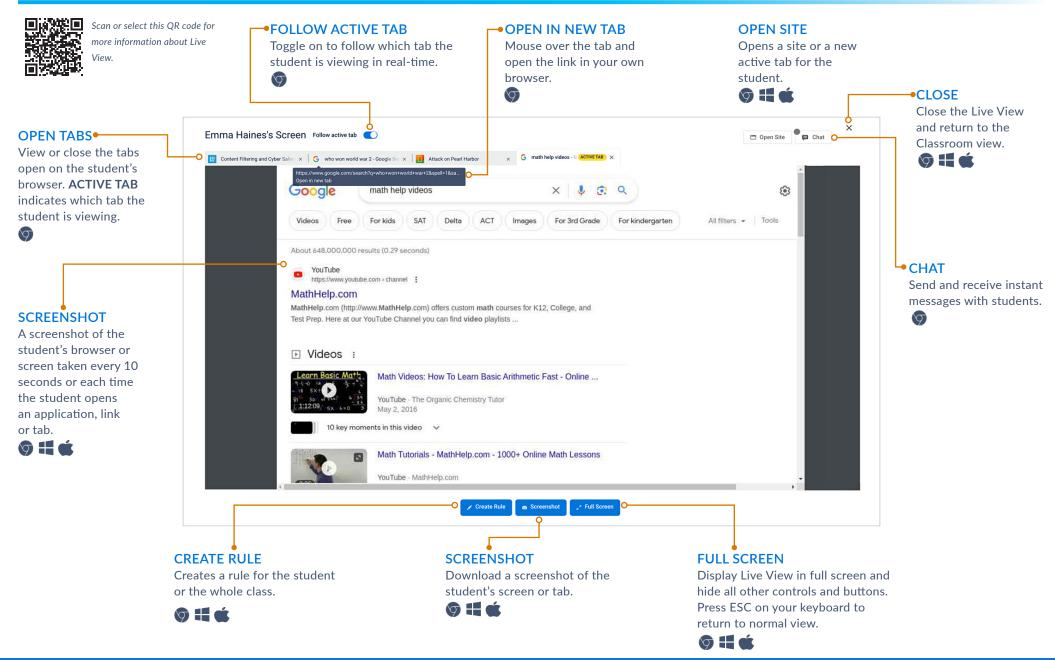








LIVE VIEW





LIVE VIEW SCREENSHOT

